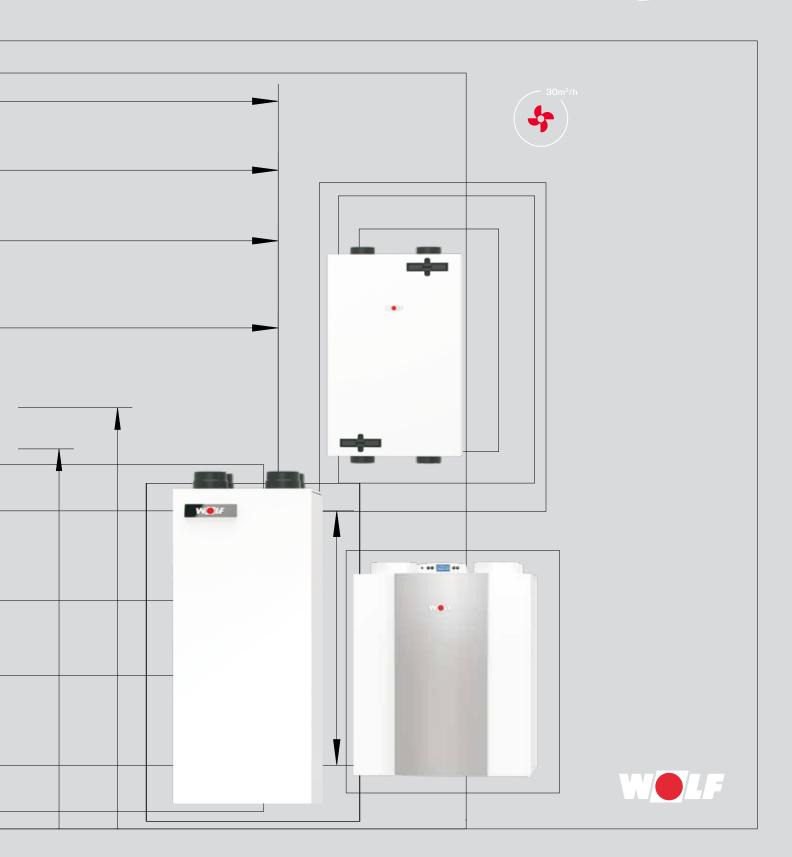
TECHNICAL DOCUMENTATION

WOLF COMFORT DOMESTIC VENTILATION

CWL EXCELLENT / CWL-T EXCELLENT / CWL-F EXCELLENT



THE EXTENSIVE EQUIPMENT RANGE

ΪÞ

from system supplier WOLF offers the ideal solution for commercial and industrial buildings, new build and modernisation projects alike. The range of WOLF control units can meet any requirement for heating convenience.

All equipment is easy to operate, highly energy efficient and reliable. Solar thermal systems can be swiftly integrated into existing systems.

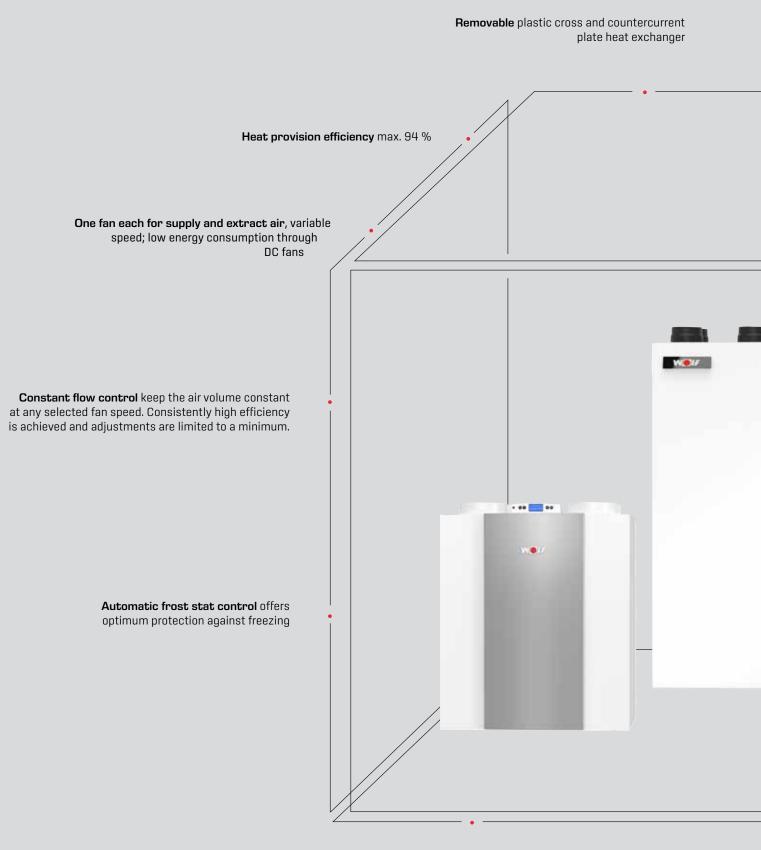
WOLF equipment is easy and quick to install and maintain.

~	02
(0.
	1

WOLF COMFORT DOMESTIC VENTILATION

UNIT VERSIONS			06
SPECIFICATION	EXCELLENT SLIMLINE UNIT	CWL-F-150/300	07
	EXCELLENT	CWL-180	08
	EXCELLENT	CWL-300/400	09
	EXCELLENT	CWL-T-300	10
		CWL-D-70	11
CONTROL CWL EXCELLEN	IT		12
CONTROL ACCESSORIES	S CWL EXCELLENT		12-13
ACCESSORIES			14-26
HOW IT WORKS	CWL EXCELLENT		16
INSULATED DUC	T SYSTEM CWL EXCELLENT / CWI	-	17-18
SILENCER			19
GENERAL INFOR FLEXIBLE DUCT S			20
AIR DISTRIBUTO	R CWL EXCELLENT		21-22
FLEXIBLE HOSE S	SYSTEM, ROUND		23
FLAT DUCT SYST	EM EXCELLENT		24-25
SUPPLY/EXTRAC	CT AIR VENTS		26
NOTES			27

04-05



Fully wired, filter change indicator on the 4-step switch

04

Clean, pollen-free fresh air - ventilation with your windows closed, keeping out the street noise (not only for allergy sufferers)





Design software

- Design software based on DIN 1946-6.
- The exceptional level of user friendliness enables competent, reliable air volume calculation in next to no time.
- In addition, the software provides a complete list of materials, a matching quotation, numerous supplementary information, and a full ventilation concept in accordance with DIN 1946-6.
- Download from www.wolf.eu



COMFORT DOMESTIC VENTILATION UNIT VERSIONS

		÷.	ľ.,	-0	ſ			
COMFORT DOMESTIC \	/ENTILATION	CWL-F-150 Excellent	CWL-F-300 Excellent	CWL-180 Excellent	CWL-300 Excellent	CWL-400 Excellent	CWL-T-300 Excellent	CWL-D-70
Max. air handling rate	m³/h	150	300	180	300	400	300	70
Mounting type	Wall mounting	•	•	•	•	•	0	•
Се	iling mounting	•	•	0	0	0	0	0
	Floorstanding	0	0	•	•	•	•	0
Operating panel on the ur	it	0	0	•	•	•	0	•
Remote control	BM-2	•	•	•	•	•	•	0
	4-step switch	•	•	•	•	•	•	0
Bypass	Integral	•	•	0	•	•	•	•
	None	0	0	•	0	0	0	0
Electr. preheating coil	Integral	•	0	0	•	•	•	•
	Accessories	0	•	•	0	0	0	0
Hydr. reheating coil	Accessories	0	0	0	0	0	•	0
Electr. reheating coil	Accessories	•	•	•	•	•	•	0
Enthalpy heat exchanger	Accessories	0	•	ο	•	•	0	0
Air quality, moisture CO ₂ sensor	Accessories	•	•	•	•	•	•	•
Passive house certificate		•	•	0	•	•	•	0
DIBt approval		•	٠	0	•	٠	applied for	applied for

GENERAL INFORMATION

Units with air handling rates of 50 - 400 m³/h.

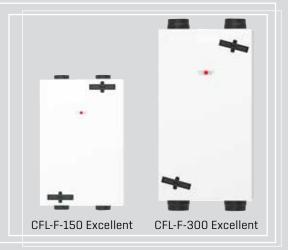
Suitable for detached houses and apartment buildings as well as offices and apartments.

The CWL Excellent Comfort domestic ventilation system with heat recovery extracts stale air from the kitchen, bathroom and toilet areas. This air is routed across a cross- and countercurrent plate heat exchanger, and is expelled to the outside.

At the same time, fresh outdoor air is drawn into the system, cleaned by an air filter, heated by the cross and countercurrent heat exchanger and routed into rooms such as the living room, bedrooms and children's rooms.

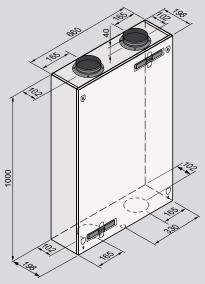
COMFORT DOMESTIC VENTILATION CWL-F-150/300 EXCELLENT SLIMLINE UNIT SPECIFICATION

- Compact, slimline design for ceiling and wall mounting
- Bypass as standard
- Category G4 filter; F7 as optional accessory
- Standard on the CWL-F-150 Excellent electrical integrated preheating coil 375W

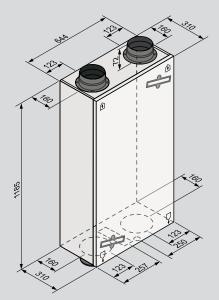


CV	VL-F EXCELLENT	150	300
Energy efficiency class ^{1]}		A	A
Air flow rate at 150 Pa	m³/h	150	300
Max. heat provision efficiency	%	94	92
Dimensions			
Duct connection diameter	mm	125	160
Height	mm	1000	1185
Width	mm	660	644
Depth	mm	198	310
Filter category		G4 (F7 as accessory)	G4 (F7 as accessory)
Power factor	Cos φ	0.34 - 0.49	0.39 - 0.53
Power consumption	W	11 - 72	9 - 162
Power consumption (without preheating coil)	W	52 (at 125 m³/h and 100 Pa)	79 (at 225 m³/h and 100 Pa)
Weight	kg	25	37
IP rating	IP	30	30
Electrical connection		230 V / 50 Hz	230 V / 50 Hz

 $^{\rm 1]}\,{\rm A}^{\scriptscriptstyle +}$ with min. two sensors



CWL-F-150 Excellent



CWL-F-300 Excellent

OPTIONAL CONNECTIONS

To cope with varied installation situations, WOLF offers the unit with 2 different connection options:

- Right-hand version 4/0
- Left-hand version 4/0

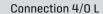
The access door for filter servicing is located either on the left or on the right.

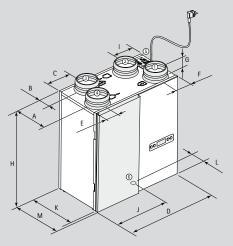
The position of the connections for supply air, exhaust air, extract air and outdoor air is as illustrated below.



	CWL EXCELLENT	180
Energy efficiency class		B ⁽⁾
Air flow rate at 150 Pa	m³/h	180
Max. heat provision efficiency	/ %	92
Dimensions		
Duct connection diamete	r mm	125
Height	mm	600
Width	mm	560
Depth	mm	315
Filter category		G4
Power factor	Cos φ	0.56 - 0.67
Power consumption	W	16 - 132
Power consumption (without preheating coil)	W	64 W (at 150 m³/h and 100 Pa)
Weight	kg	25
IP rating	IP	30
Electrical connection		230 V / 50 Hz

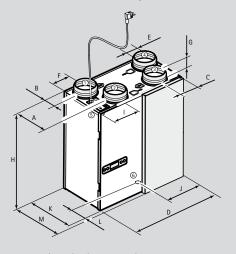
^{1]} A⁺ with min. two sensors





1 Supply air (living room) 2 Exhaust air (to the outside)

Connection 4/0 R



5 Electrical connection 6 Drain connection

Туре	A	В	С	D	E	F	G	Н	I	J	К	L	М
CWL-180 Excellent R/L	213	77	125	560	75	79	45	600	168	248	290	145	315

3 Extract air (living room)

4 Outdoor air (from the outside)

COMFORT DOMESTIC VENTILATION CWL-300/400 EXCELLENT **SPECIFICATION**

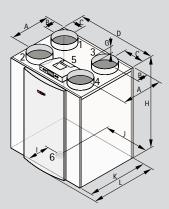
CWL EXC	ELLENT	300	400
Energy efficiency class ^{1]}		A	Α
Air flow rate at 150 Pa	m³/h	300	400
Max. heat provision efficiency	%	89	93
Dimensions			
Duct connection diameter	mm	160	180
Height	mm	765	765
Width	mm	677	677
Depth	mm	564	564
Filter category		G4 (F7 as accessory)	G4 (F7 as accessory)
Power factor	Cos φ	0.37 - 0.51	0.38 - 0.61
Power consumption	W	3 - 138	3 - 172
Power consumption (without preheating coil)	W	58 W (at 225 m³/h and 100 Pa)	84 W (at 300 m³/h and 100 Pa)
Weight	kg	38	38
IP rating	IP	30	30
Electrical connection		230 V / 50 Hz	230 V / 50 Hz

- Bypass as standard
- Electric integrated preheating coil (1000 W) as standard

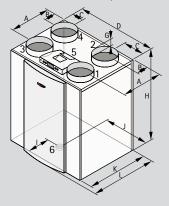
Connection 3/1 R (CWL-400 Excellent only)

 $^{\rm 1]}\,{\rm A}^{\scriptscriptstyle +}$ with min. two sensors

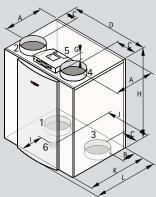
Connection 4/0 R

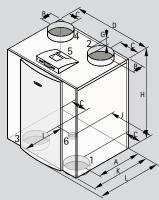


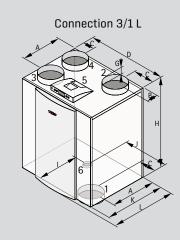
Connection 4/0 L



Connection 2/2 R





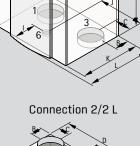


6

1 Supply air (living room)

5 Electrical connection 3 Extract air (living room) 2 Exhaust air (to the outside) 4 Outdoor air (from the outside) 6 Drain connection

Туре	А	В	С	D	G	н	I	J	к	L
CWL-300/400 Excellent R	388	138	138	677	45	765	198	397	526	564
CWL-300/400 Excellent L	388	138	138	677	45	765	328	280	526	564





COMFORT DOMESTIC VENTILATION

COMFORT DOMESTIC VENTILATION CWL-T-300 EXCELLENT SPECIFICATION

CWL-T	EXCELLENT	300
Energy efficiency class ^{1]}		Α
Air flow rate at 150 Pa	m³/h	300
Max. heat provision efficiency	%	93
Dimensions		
Duct connection diameter	mm	160
Height	mm	1287.5
Width	mm	475
Depth	mm	585
Filter category		G4
		(F7 as accessory)
Power factor	Cos φ	0.32 - 0.43
Power consumption	w	10 - 164
Power consumption	w	86 W
(without preheating coil)		(at 225 m³/h and 100 Pa)
Weight	kg	50
IP rating	IP	20
Electrical connection		230 V / 50 Hz

^{1]} A⁺ with min. two sensors

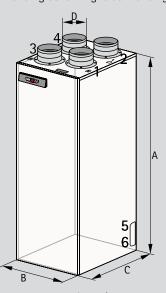
Installation options to the right or the left of the heat generator





In conjunction with the TOB oil condensing boiler

In conjunction with CGS-2 gas condensing centre

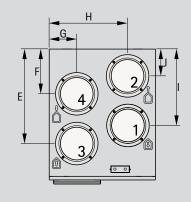




In conjunction with the BWL-1S split heat pump

Connection 4/0 L
Bemovable plastic cross- and

- Removable plastic cross- and countercurrent plate heat exchanger
- Bypass as standard
- Electric 1000 W preheating coil integrated in the appliance
- Category G4 filter; F7 as optional accessory
- Trap included
- Control via BM-2 programming unit
- The automatic frost stat control offers optimum protection against freezing
- Fully wired unit with filter change indicator on the programming unit or the 4-step switch
- Passive house certificate
- DIBT approval pending



Туре	A	В	С	D	E	F	G	н	T	J
CWL-T-300 Excellent	1287.5	475	585	160	424	201	123	352	343	121

1 Supply air (living room)

3 Extract air (living room) 4 Outdoor air (from the outside)

5 Electrical connection 6 Drain connection

2 Exhaust air (to the outside)

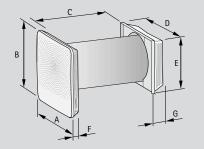
1

COMFORT DOMESTIC VENTILATION CWL-D-70 SPECIFICATION

- White internal panel
- External wall hood in white (RAL 9010) or stainless steel
- Clean, pollen-free fresh air ventilation with your windows closed, cutting out street noise (not only for allergy sufferers)
- Removable plastic countercurrent plate heat exchanger
- Heat provision efficiency min. 87 %
- Bypass as standard
- Automatic frost protection control
- Low energy consumption due to DC fans
- Electric preheating coil 175 W integrated in unit
- Category G4 filter F7 as optional accessory for supply air Filter change indicator on the unit
- Unit fully wired
- DIBt approval applied for



C	WL-D	70
Energy efficiency class		A
Air flow rate	m³/h	70
Air handling rate at fan stage 1 / 2 / 3 / 4 / 5		15 / 25 / 40 / 55 / 70
Max. heat provision efficiency	%	87
Dimensions		
Unit diameter	mm	250
Core hole bore	mm	Ø 260 (with 3° fall towards the outside)
for wall thickness incl. accessories	mm	500-600
for wall thickness not incl. accessories	mm	300-500
Filter category		2 x G 4 (extract air) & 1 x G 4 (supply air)
Weight	kg	14
IP rating	IP	Indoor unit IP 20 / front cover IP X4
Electrical connection		230 V / 50 Hz



ACCESSORIES

•	Extension	in white (I	RAL9010) or stainless steel	
	Length:	200mm	for wall thicknesses 350-300mm	
	Length:	150mm	for wall thicknesses 400-350mm	
	Length:	100mm	for wall thicknesses 450-400mm	
	Length:	50mm	for wall thicknesses 500-450mm	

- Additional PCB (for connecting sensors)
- Internal CO2 sensor and humidity sensor
- ON/OFF switch optional
- G4 and F7 filter sets

Туре	А	В	С	D	E	F	G
CWL-D-70	398	398	500 - 600	355	315	65	85

COMFORT DOMESTIC VENTILATION

COMFORT DOMESTIC VENTILATION CWL EXCELLENT CONTROL - CONTROL ACCESSORIES

CONTROL

Operating panel





CONTROL ACCESSORIES

THE FOLLOWING ACCESSORIES CAN BE CONNECTED DIRECTLY TO THE UNIT:







MICROPROCESSOR CONTROL UNIT

WITH DISPLAY FOR ADJUSTING AND DISPLAYING THE INDIVIDUAL CONTROL FUNCTIONS

- Set value adjustment of the supply and extract air flow rate
- Fans ON / OFF
- Programmable pressure compensation or pressure balancing i.e. if required, overpressure or underpressure can generally be deliberately created inside the accommodation via an adjustable value
- Filter alarm on the display (filter service)
- Frost protection
- Displaying the selected values

BM-2 PROGRAMMING UNIT

- Fixed time programmes can be selected
- 3.5" colour display
- Easy user prompts for the plain text display
- Operated by rotary selector with pushbutton function
- 4 function keys for frequently used functions
- microSD card slot for software update
- · Installation as a remote control in wall mounting base
- HUMIDITY SENSOR ensures that a greater amount of air is extracted automatically when there is excessive humidity (e.g. in the bathroom) (ventilation)
- AIR QUALITY SENSOR ensures that a greater amount of fresh air is fed in automatically when the air quality worsens (e.g. in the living room) (ventilation)
- **CO2 SENSOR** ensures that a greater amount of fresh air is fed in automatically when the CO2 content is excessive
- **CONTROL OF A REHEATING COIL** (1000 W) the reheating coil heats the supply air to an adjustable value

AIR QUALITY SENSOR

Mixed gas sensor for recording the air quality; Output signal 0-10 V, power supply 24 V; Extension kit for additional functions required for CWL-180 Excellent and CWL-F-300 Excellent

HUMIDITY SENSOR

for recording the relative humidity; Output signal 0-10 V, power supply 24 V; Extension kit for additional functions required for CWL-180 Excellent and CWL-F-300 Excellent

CO2 SENSOR

required for CO₂-based operation, fully wired, as lead variable for CO₂-dependent control Output signal O-10 V, power supply 24 V Extension kit for additional functions required for CWL-180 Excellent and CWL-F-300 Excellent

COMFORT DOMESTIC VENTILATION CWL EXCELLENT CONTROL ACCESSORIES



















EBUS CO2 SENSOR FLUSH MOUNTED

for measuring the CO2 content, output signal O-10 V, power supply 24 V

ISM7E / WOLF LINK PRO – EXTERNAL INTERFACE MODULE

Comprising:

Interface module ISM7e / WOLF LINK PRO, installation and operating instructions, eBus cable, power supply unit, network cable

- LAN and WLAN interface module for wall mounting or mobile use
- · Connection of WOLF heating appliances to the WOLF Smartset portal / app
- Mobile application for setting heating system parameters
- Power supply via power supply unit or USB

KNX - EXTERNAL INTERFACE KIT

Interface kit for integrating WOLF ventilation units into a KNX network

Comprising:

ISM8e interface module, KNX-IP-BAOS module, installation/operating instructions, network cable

Note: Can only be used in conjunction with BM-2

MOD-BUS - EXTERNAL INTERFACE KIT

Interface kit for integrating WOLF ventilation units into a Modbus network

EXTENSION KIT FOR ADDITIONAL FUNCTIONS

with connection options for air quality sensor, humidity sensor and reheating coil

Available for CWL-180 Excellent CWL-F-300 Excellent

MODULAR DISTRIBUTOR RJ12

Comprising: Cable and splitter

RH DUCT SENSOR

for measuring the relative humidity; optional RH duct filter connection kit

CWL SERVICE TOOL

for easier programming Free software can be found on our homepage

4-STEP SWITCH WITH FILTER CHANGE INDICATOR

Position 1:	Ventilation for moisture protection e.g. during absence (holiday)
Position 2:	Reduced ventilation
Position 3:	Nominal ventilation rate, corresponds to standard operation when the occupants are away
Position 4:	Intensive ventilation rate, e.g. during a party, when there are visitors (high oxygen consumption)



COMFORT DOMESTIC VENTILATION CWL EXCELLENT ACCESSORIES



14

COMFORT DOMESTIC VENTILATION CWL EXCELLENT ACCESSORIES




FILTER SERVICE SET F7 Outdoor air filter, 2 x class F7



COMBI SERVICE SET, ACTIVATED CHARCOAL FILTER

Outdoor air filter, 2 x class M6 Available for CWL-300/400 Excellent

CWL-T EXCELLENT



HYDRAULIC REHEATING COIL 3000 W

including flow valve with thermostatic head and remote sensor for installation in the supply air insulated duct in addition to automatic vent and corrugated stainless steel pipes



COMFORT DOMESTIC VENTILATION CWL EXCELLENT HOW IT WORKS



Air routing from the distributor to the valves using a round hose system 75/63 or 63/52

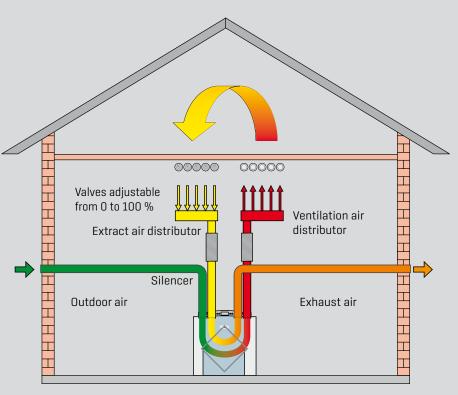


Air routing from the distributor to the vents using flat duct system Excellent 50x100 or Excellent 50x140



Air routing for outdoor air and exhaust air to the supply air and extract air distributor via insulated ducts DN 125/160/180.

TECHNICAL PROPERTIES OF INSULATED DUCT



- Material density 50 kg/m³, anti-static
- Heat transfer coefficient 0.041 W/(m²K)
- Temperature range -40 °C to +60 °C
- Fire safety class B1 to DIN 4102-1 tested by the MPA Dortmund Institut
- Insulated roof outlet
- · A special knife is offered for installation purposes
- Complies with DIN 1946-6

Insulated duct CWL replaces the traditional folded spiral-seam tube with insulation by a ready insulated round pipeline DN 125, DN 160 and DN 180 made from vapour-proof EPE foam with reduced system costs. Perfectly matching pipe elements combined with insulated roof outlets for superior system benefits:

- Quick installation (savings in labour costs up to 70 % compared with folded spiral-seam tube)
- Consistent tightness of the pipework
- · Consistent insulation (prevents the formation of condensate)
- · Good sound insulation thanks to the relatively soft material
- Easy cleaning due to optimum smooth internal surface without edge
- Connection of profiles by means of twist-proof locking ring
- Visually and operationally perfect, even after many years in use
- Wall thickness 16 mm = DN 125, DN 160, DN 180

COMFORT DOMESTIC VENTILATION CWL EXCELLENT / CWL INSULATED DUCT SYSTEM



INSULATED DUCT CWL

Length 2000 mm DN 125 DN 160 DN 180



INSULATED DUCT CWL BENDS 90° AND 45°

DN 125 DN 160 DN 180



INSULATED DUCT CWL T-PIECE DN 125 DN 160

INSULATED DUCT CWL Y-PIECE 45° DN 180



INSULATED DUCT CWL REDUCER

DN 160/125 DN 180/125 DN 180/160



LOCKING RING

for joining pipes and profiles with anti-twist protection. DN 125 DN 160 DN 180



FIXING BRACKET FOR INSULATED DUCT

DN 125 DN 160 DN 180



SPECIAL KNIFE

for trimming pipes to size. The special teeth facilitate a quick and clean cut.



COMFORT DOMESTIC VENTILATION CWL EXCELLENT / CWL INSULATED DUCT SYSTEM



air

COMFORT DOMESTIC VENTILATION CWL EXCELLENT / CWL SILENCER





SILENCER

for supply air <u>or</u> extract air Length 500 mm or 1000 mm

DN 125, 50 mm insulation DN 160, 50 mm insulation DN 180, 50 mm insulation

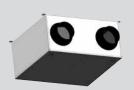
FLEXIBEL SILENCER

for supply air <u>or</u> extract air Length 1000 mm

DN 125, 50 mm insulation DN 160, 50 mm insulation DN 180, 50 mm insulation

SILENCER

metal, for supply air <u>and</u> extract air Length 482 mm DN125 Available for CWL-F-150 Excellent



SILENCER metal for supply air <u>and</u> extract air Length 600 mm DN160 Available for CWL-F-300 Excellent



SILENCER AND FLOW RATE CONTROLLER for connector DN 125



SILENCER AND FLOW RATE CONTROLLER for floor grill connector



COMFORT DOMESTIC VENTILATION CWL EXCELLENT / CWL GENERAL INFORMATION / FLEXIBLE DUCT SYSTEMS

FLEXIBLE ROUND DUCT SYSTEM



FLEXIBLE FLAT DUCT SYSTEM



Pipe systems specially designed for ventilation equipment, for flexible routing across ceilings, in false ceilings and in walls.

Twin layer construction (smooth interior, corrugated exterior) ensures:

good acoustic insulation thanks to low flow resistance; high rigidity but still extremely flexible, low weight. The Excellent flat duct system is also (optionally) odourless and antibacterial due to using environmentally-friendly material (PE) and hygienically safe new material. Both the flexible round hose system and the Excellent flat duct system can also feature minimal dust deposits thanks to (optional) antistatic internal skin. Hygienically perfect thanks to an easy-to-clean special internal skin. Tested without measurable contaminant concentration in the air. Shorter installation times thanks to easy working without special tools; no waste thanks to endless routing via click joints; direct routing on unfinished concrete, screed or in false ceilings; watertight and airtight to EN 1610 thanks to the use of seal rings at joints. Two diameters are available for the flexible round hose system (A:75/I:63 mm or A:63/I:52 mm). The Excellent flat duct system is available in the sizes 50 x 100 mm and 50 x 140 mm.

SIZING

An optimum operation can be achieved when the flow rate inside the pipe is limited to approx. 3.0 m/s (low resistance).

The supply and extract air vents can be preset when the maximum pipe length (15 m in a detached house) and the pressure drop details are known. This reduces the adjustment time considerably.

The flow rate is, relative to the recommendation of approx. 3.0 m/s:


Flexible hose system, round:

Single hose routing DN 63/52 approx. ± 20 m³/h Single hose routing DN 75/63 approx. ± 30 m³/h

Excellent flat duct system:

Single duct routing 50 x 100 mm up to 30 m³/h Single duct routing 50 x 140mm up to 55 m³/h

ROUTING INFORMATION



Various air distributors are available for supply and extract air distribution in the building. Supply and extract air vents are integrated into the hose system via the connectors.

The supply and extract air lines, air distributors and connectors for the supply and extract air vents are mainly routed and installed on the unfinished floor. These components may also be routed and installed in intermediate ceilings. The supply and extract air vents can be installed in the ceiling and in the wall.













AIR DISTRIBUTOR DN125-180

plastic, for supply air <u>or</u> extract air, antistatic and antibacterial

8 connectors DN75 with 4 pipe caps

An adaptor is required to attach flexible pipe or flat duct connections DN 63, 50x100 and 50x140 to the air distributor. For 50x140, max. 6 connections possible.

Note: Click and seal ring DN 75 required.

AIR DISTRIBUTOR DN125-180

plastic, for supply air <u>or</u> extract air, antistatic and antibacterial

16 connectors DN75 with 8 pipe caps

An adaptor is required to attach flexible pipe or flat duct connections DN 63, 50x100 and 50x140 to the air distributor. For 50x140, max. 12 connections possible.

Note: Click and seal ring DN 75 required.

AIR DISTRIBUTOR DN125-180

plastic, for supply air <u>or</u> extract air antistatic and antibacterial

24 connectors DN75 with 12 pipe caps

An adaptor is required to attach flexible pipe or flat duct connections DN 63, 50x100 and 50x140 to the air distributor. For 50x140, max. 18 connections possible.

Note: Click and seal ring DN 75 required.

MINI AIR DISTRIBUTO 6-75

plastic, for supply air <u>or</u> extract air antistatic and antibacterial

An adaptor is required to attach flexible pipe or flat duct connections DN 63, 50x100 and 50x140 to the air distributor.

Note: Click and seal ring DN 75 required.

MINI AIR DISTRIBUTO 8-75

plastic, for supply air <u>or</u> extract air antistatic and antibacterial

An adaptor is required to attach flexible pipe or flat duct connections DN 63, 50x100 and 50x140 to the air distributor.

Note: Click and seal ring DN 75 required.

MINI AIR DISTRIBUTO 12-75

plastic, for supply air <u>or</u> extract air antistatic and antibacterial

An adaptor is required to attach flexible pipe or flat duct connections DN 63, 50x100 and 50x140 to the air distributor.

Note: Click and seal ring DN 75 required.



COMFORT DOMESTIC VENTILATION CWL EXCELLENT AIR DISTRIBUTOR





MINI AIR DISTRIBUTO 16-75

plastic, for supply air or extract air antistatic and antibacterial

An adaptor is required to attach flexible pipe or flat duct connections DN 63, 50x100 and 50x140 to the air distributor.

Note: Click and seal ring DN 75 required.



V•EASY VOLUMETRIC FLOW CONTROLLER

for adjusting the volume flows on the air distributor



ADAPTOR DN63

for connection to the air distributor DN125-180, plastic, antistatic and antibacterial

Note: Click and seal ring DN 63 required.



ADAPTOR FOR FLAT DUCT 50X100 for connection to the air distributor DN125-180, plastic, antistatic and antibacterial

Note: Seal ring 50x100 required.



ADAPTOR FOR FLAT DUCT 50X140 for connection to the air distributor DN125-180, plastic, antistatic and antibacterial

Note: Seal ring 50x140 required.



RESTRICTOR DN 75

for air distributor DN 125-180, plastic, antistatic and antibacterial 10 pce



BEND 90°

DN 63 DN 75

COMFORT DOMESTIC VENTILATION CWL EXCELLENT FLEXIBLE HOSE SYSTEM, ROUND








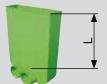












AIR DISTRIBUTION HOSE

with a smooth internal skin, antistatic and antibacterial

with a smooth internal skin

DN 63/52, roll 50 m DN 75/63, roll 50 m

DN 63/52, roll 50 m DN 75/63, roll 50 m

CLICK CONNECTOR FOR AIR DISTRIBUTION HOSE

antistatic and antibacterial

DN 63/52 DN 75/63

SEAL RING

DN 63/52, bag 10 pce DN 75/63, bag 10 pce

PIPE CAP antistatic and antibacterial

DN 63/52 DN 75/63

AIR DISTRIBUTOR

metal, for supply air <u>and</u> extract air, incl. silencer Sound attenuating material, closed cell to DIN 1946-6 Length 482mm

DN 125: for each 2x10 connectors DN75 or DN63/52 each with 5 tubing heads

Available for CWL-F-150 Excellent

AIR DISTRIBUTOR

metal, for supply air <u>and</u> extract air, Sound attenuating material, closed cell to DIN 1946-6

DN 160: for each 2x9 connectors DN75/63 or DN63/52 each with 5 tubing heads

Available for CWL-F-300 Excellent

CONNECTOR FOR VALVE DN 125, ONE PIPE CAP AND TWO PIPE CONNECTORS

incl. cover connector for valve DN 125, antistatic and antibacterial DN 63/52, L = 325 mm DN 75/63, L = 325 mm

Note: Click and seal ring required.

CLICK RING

antistatic and antibacterial	DN 63/52, (10 per bag)
	DN 75/63, (10 per bag)

FLOOR GRILL CONNECTOR

one pipe cap and two pipe connectors antistatic and antibacterial DN 75/63, L = 300 mm

Note: Click and seal ring required. For DN 63 adaptor use DN 63.



COMFORT DOMESTIC VENTILATION CWL EXCELLENT EXCELLENT FLAT DUCT SYSTEM

	FLAT DUCT					
	with smooth internal skin, antistatic and antibacterial	50x100, roll 50m 50x140, roll 20m				
	CWL 90° BEND FOR FLAT DUCT					
	antistatic and antibacterial	50x100, vertical 50x100, horizontal				
		50x140, vertical 50x140, horizontal				
	Note: seal ring required.					
	CLICK CONNECTOR FOR FLAT DUCT					
	antistatic and antibacterial	50x100 50x140				
	Note: seal ring required.					
	SEAL RING FOR FLAT DUCT					
	antistatic and antibacterial	50x100, bag 10 pce				
	SEAL RING FOR FLAT DUCT					
	antistatic and antibacterial	50x140, bag 10 pce				
	PIPE CAP FOR PROFILE					
	antistatic and antibacterial	50x100, bag 10 pce 50x140, 10 per bag				
	CONNECTOR FOR VALVE DN 125					
	one or two duct connectors and one pipe cap, antistatic and antibacterial, incl. cover connector for valve DN 125					
	Length L = 240 mm	50x100 - 90°				
	Length L = 330 mm	50x140 - 90°				
	Note: seal ring 50x100 or 50x140 required.					
	FLOOR GRILL CONNECTOR					
	one or two duct connectors and one pipe cap, antistatic and antibacterial, incl. cover					
· · ·	Length L = 220 mm	50x100 (two channel connectors)				
	Note: Seal ring 50x100 required.					
	FLOOR GRILL CONNECTOR					
	one duct connector and one pipe ca antistatic and antibacterial, incl. co					

Length L = 240 mm

50x140 (one channel connector)

Note: Seal ring 50x140 required.

24 ر

COMFORT DOMESTIC VENTILATION CWL EXCELLENT EXCELLENT FLAT DUCT SYSTEM






FLOOR GRILLE, METAL white or stainless steel

AIR DISTRIBUTOR

metal, for supply <u>and</u> extract air incl. silencer for direct installation on the CWL-F-150 Excellent. Sound attenuating material, closed cell to DIN 1946-6

DN125: for each 2x6 connectors 50x100 with 3 pipe caps



AIR DISTRIBUTOR

metal, for supply <u>and</u> extract air incl. silencer for direct installation on the CWL-F-300 Excellent. Sound attenuating material, closed cell to DIN 1946-6

DN160: for each 2x9 connectors 50x100 with 5 pipe caps



RESTRICTOR FOR FLAT DUCT

antistatic and antibacterial Available for CWL-F-150 Excellent

50x100, bag 10 pce

FLEXIBLE ROUND HOSE SYSTEM AND FLAT DUCT







90° ADAPTOR FROM DN 75 ROUND TO FLAT DUCT 50X100 antistatic and antibacterial

Note: Click and seal ring required.

ANGLE ADAPTOR 2X ROUND DN 75 TO 1X FLAT DUCT 50X140

antistatic and antibacterial **Note:** Click and seal ring required.

UNIVERSAL CLIP FOR FLAT DUCT 50X100, 50X140 AND ROUND TUBE Ø 63 MM AND Ø 75 MM 10 pce



COMFORT DOMESTIC VENTILATION CWL EXCELLENT SUPPLY AIR/EXTRACT AIR VENTS



SUPPLY AIR VENT PLASTIC DN 125



SUPPLY AIR VENT METAL DN 125



EXTRACT AIR VENT PLASTIC DN 125



EXTRACT AIR VENT METAL DN 125


FILTER BAG 5 pce Available for CWL extract air vents



KITCHEN EXTRACT AIR VENT WITH FILTER G3

FILTER MAT G3

5 pce Available for kitchen extract air vents



Dealer address

WOLF GMBH / P.O. BOX 1380 / D-84048 MAINBURG / TEL. +49.0.875174-0 / FAX +49.0.875174-1600 / www.WOLF.eu

